

UF800 – UF808

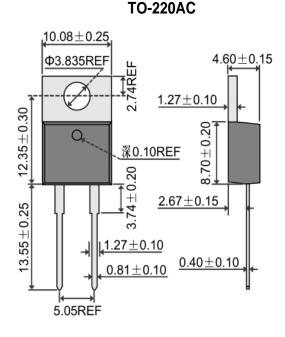
8.0A GLASS PASSIVATED ULTRAFAST RECTIFIER

Features

- Fred Chip Planar Construction
- Ultrafast 50nS and 100nS Recovery Time
- Low Forward Voltage Drop
- Low Reverse Leakage Current
- High Surge Current Capability
- Epoxy Meets UL 94V-0 Classification
- Ideally Suited for Use in High Frequency SMPS, Inverters and As Free Wheeling Diodes

Mechanical Data

- Case: TO-220A, Molded Plastic
- Terminals: Plated Leads Solderable per MIL-STD-202, Method 208
- Polarity: See Diagram
- Weight: 1.9 grams (approx.)
- Mounting Position: Any
- Mounting Torque: 0.6 N.m Max.
- Lead Free: For RoHS / Lead Free Version



PIN 1 O -0 PIN 3 C Case

Maximum Ratings and Electrical Characteristics @TA=25°C unless otherwise specified

Single Phase, half wave, 60Hz, resistive or inductive load. For capacitive load, derate current by 20%.

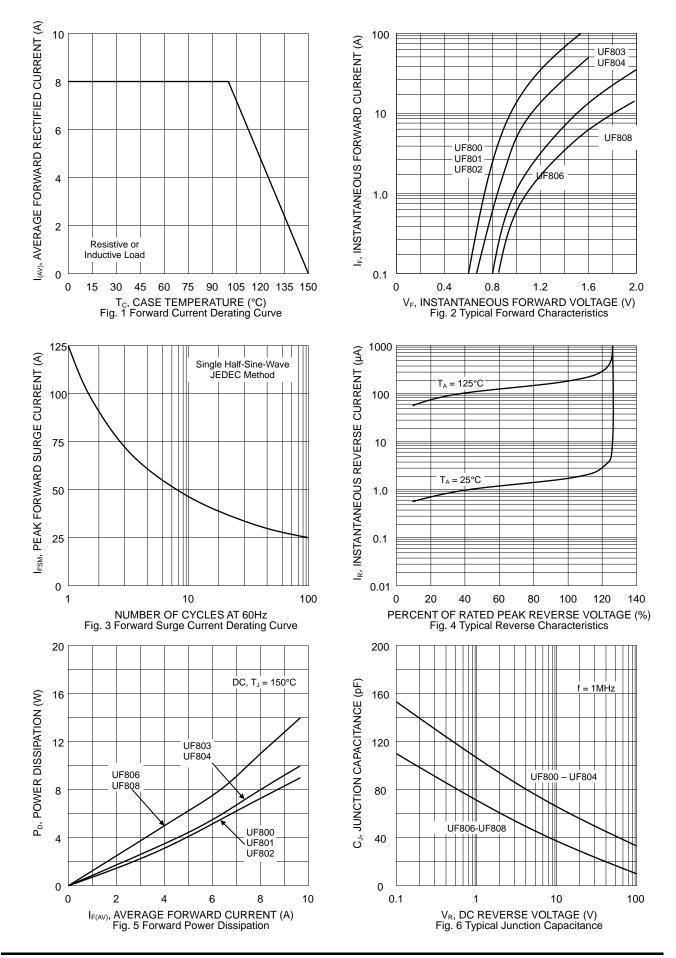
Characteristic	Symbol	UF800	UF801	UF802	UF803	UF804	UF806	UF808	Unit
Peak Repetitive Reverse Voltage Working Peak Reverse Voltage DC Blocking Voltage	Vrrm Vrwm Vr	50	100	200	300	400	600	800	V
RMS Reverse Voltage	VR(RMS)	35	70	140	210	280	420	560	V
Average Rectified Output Current @T _c = 100°C	lo				8.0				А
Non-Repetitive Peak Forward Surge Current 8.3ms Single Half Sine-Wave Superimposed on Rated Load (JEDEC Method)	IFSM				125				A
Forward Voltage $@I_F = 8.0A$	Vfm		1.0		1.3		1.7	1.8	V
Peak Reverse Current $@T_A = 25^{\circ}C$ At Rated DC Blocking Voltage $@T_A = 125^{\circ}C$	Irm				10 500				μA
Reverse Recovery Time (Note 1)	trr			50			10	00	nS
Typical Junction Capacitance (Note 2)	CJ			80			5	60	pF
Thermal Resistance Junction to Ambient Thermal Resistance Junction to Case	R JA R JC				73 3.0				°C/W
Operating and Storage Temperature Range	TJ, TSTG			-	55 to +15	0			°C

Note:

1. Measured with I_F = 0.5A, I_R = 1.0A, I_{RR} = 0.25A. 2. Measured at 1.0 MHz and applied reverse voltage of 4.0V D.C.



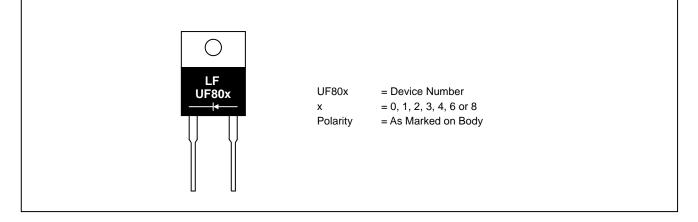
UF800 – UF808



Likun Micro-electroncs Technology Co.,LTD



MARKING INFORMATION



PACKAGING INFORMATION

Tube Size	Quantity	Inner Box Size	Quantity	Carton Size	Quantity	Approx. Gross Weigh
L x W x H (mm)	(PCS)	L x W x H (mm)	(PCS)	L x W x H (mm)	(PCS)	(KG)
525 x 31 x 6	50	558 x 150 x 40	1,000	570 x 235 x 170	5,000	11.85

RECOMMENDED SCREW MOUNTING ARRANGEMENT

